

Supermicro CloudDC Servers

The Ultimate All-in-One Platform for Data Centers and Enterprise

Devin Wang

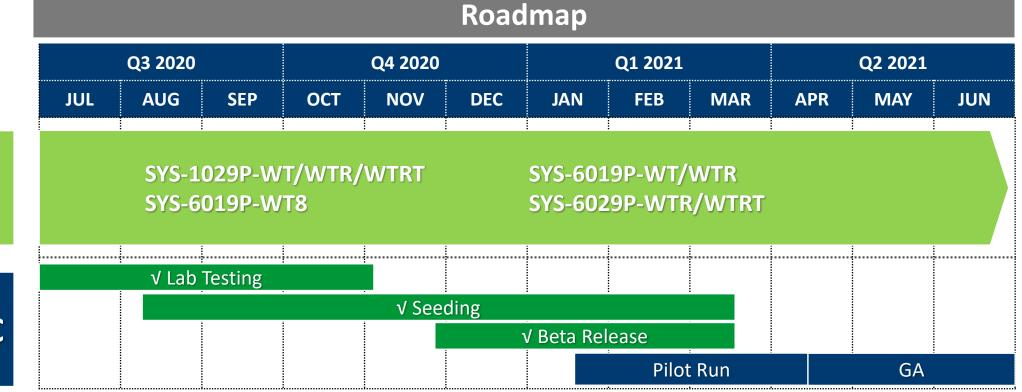


Agenda

- 1. Server Roadmap & Product Highlights
- 2. Motherboard Overview
- 3. System Overview & Success Story
- 4. Cable Routing Guide & AIOM
- 5. Key Take away and Q&A

Server Roadmap





X11 WIO

X12 CloudDC

X11 WIO X12 CloudDC

SYS-1029P-WT/WTR	SYS-1029P-WTRT	SYS-6019P-WT/WTR SYS-6019P-WT8	SYS-6029P-WTR/WTRT							
SYS-120C-TR	SYS-120C-TN10R	SYS-610C-TR	SYS-620C-TN12R							

Transition List

CloudDC - Product Highlights

The most innovated platform

Compact



- Tool-less mechanical design for rapid deployment
- Hot-swap storage and PWS for easy maintenance.
- IPMI, serial port and service tag for easy management

Compact system design makes no waste of internal space

< 650mm chassis depth

Fully utilized system resource with 12 NVMe, 4 PCIe 4.0 x16 + 2 PCIe 4.0 x8 expansion

- Optimized thermal design
- High efficiency Platinum and Titanium level PWS (AC/DC)
- Reduced waste with bulk packaging and customizable accessories

We Keep it Green X12 CloudDC

Optimized Server

- All hybrid drive bays (**NVMe/SAS/SATA**) + Flexible internal storage options (**dual M.2** / SATADOM)
- Building block solution for different applications and environment
- Up to 6 standard PCle 4.0 expansion slots
- Up to 2 FHFL DW GPU or 6 LP GPU

Application
Ready

Efficient

 Balanced architecture between CPUs and optimized for scalable compute, database, GPU, tiered storage and I/O intensive applications

Utimate

Rexibility

- Cost and performance optimized down to component level
- Support open standards like OpenBMC and OCP 3.0
- Designed to be NEBS Level 3 ready









CloudDC Value Prop – Target Market



Data Center

Finance and Banking

Retail

Hi-tech companies

Government

Media & Entertainment

Healthcare

Government

Insurance

\$71B by 2022 CAGR of 6.9%





SYS-120C-TN10R / SYS-620C-TN12R

https://www.reuters.com/brandfeatures/venturecapital/article?id=12037

Cloud

Global E-commerce

Financial Services

Video On Demand (VOD)

IoT moving content to the Edge

Transportation

Software as a Service (SaaS)

\$22B by 2022 CAGR of 12.3%



SYS-120C-TR / SYS-610C-TR

https://www.marketsandmarkets.com/PressReleases/cdn.asp

Virtualization

Health Care

Education

Manufacturing

IT &Telecommunication

Retail

\$8B by 2025 CAGR of 16.1%





SYS-120C-TN10R / SYS-620C-TN12R

https://www.reuters.com/brandfeatures/venture-capital/article?id=110301

5G

IT &Telecommunication

Automotive

Global E-Commerce

Government

IT &Telecommunication

Retail

Media & Entertainment

\$47B by 2027 CAGR of 67.1%





SYS-120C-TN10R / SYS-620C-TN12R

https://www.marketsandmarkets.com/Market-Reports/5g-technology-market-202955795.html



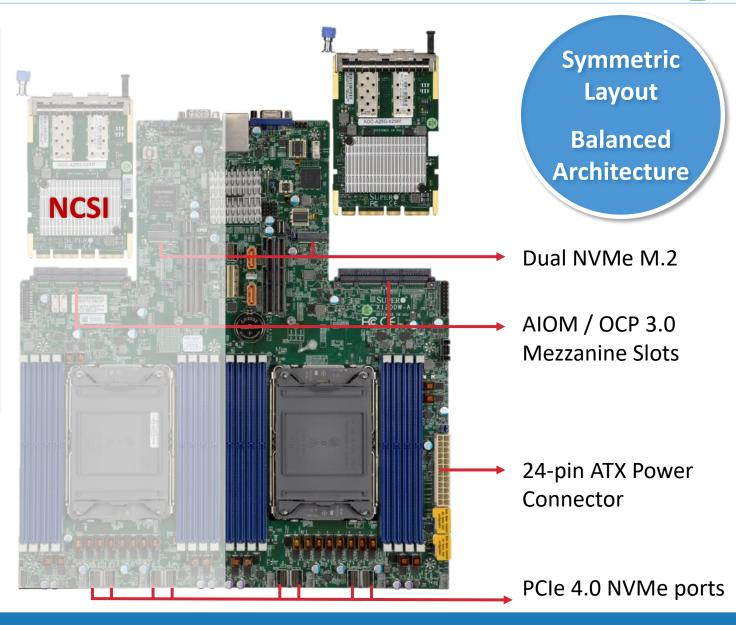
Motherboard X12DDW-A6

X12DDW-A6 Summary



- Dual socket with highest TDP support
- 16x DIMM, ECC DDR4 designed for up to 3200Mhz
- 14x SATA3 (SlimSAS x8 and x4 + 2 SuperDOM)
- 12x PCI-E 4.0 NVMe ports
- 4x USB (2x3.0 rear + 2x2.0 front headers)
- 2x NVMe M.2*
- 1x TPM 1.2/2.0
- Standard e-ATX form factor
- Silicone Root-of-Trust (ROT)
- Dual AIOM with NCSI (OCP 3.0 compatible) for Networking
- BMC AST2600 with dedicated LAN and VGA
- 1x VGA, 1x COM and 1x Dedicated IPMI port

^{*} Only supports 22x80 NVMe M.2 with M key, from PCH



X12DDW-A6 PCIe Layout (Showing 2U)



Slot 3: FHHL

x16 from gold finger

Slot 2: FHFL*


Refer to Table Below

Slot 1: FHFL*

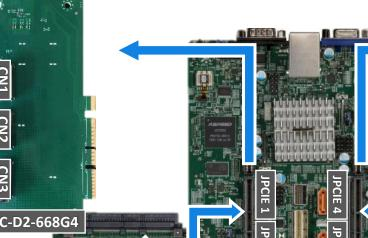
Refer to Table Below

* FHFL requires 1U SNK and GPU air shroud





AIOM x16



Riser x16

From gold finger

Riser x16

through cable

CPU 1

4 PCle x4

CN1 Slot 1 CN2 CN3

RSC-D2R-668G4

Slot 3: FHHL

x16 from gold finger

Slot 2: FHFL*


Refer to Table Below

Slot 1: FHFL*

Refer to Table Below

* FHFL requires 1U SNK and GPU air shroud

Left riser



JPCIE2 → CN3 _ 1x PCle 4.0 x16 FHFL JPCIE1 → CN2 (Slot 1)

JPCIE2 → CN3 → 2x PCle 4.0 x8 FHHL (Slot 1 & Slot 2) JPCIE1 → CN1

NCSI Right riser

Riser x16 From gold finger Riser x16

through cable

CPU₂

JPCIE3 → CN3 → JPCIE4 \rightarrow CN1

JPCIE4 → CN2

JPCIE3 \rightarrow CN3 \rightarrow 1x PCIe 4.0 x16 FHFL

RSC-D2R-668G4

X12DDW-A6

(Slot 2)

2x PCle 4.0 x8 FHHL (Slot 1 & Slot 2)


X12 CloudDC 2U I/O Expansion



Default – 2x PCIe 4.0 x16 + 4x PCIe 4.0 x8



Customize – 4x PCle 4.0 x16



1	PCle 4.0 x8 From CPU 1 riser cable
2	PCIe 4.0 x8 From CPU 1 riser cable
3	PCIe 4.0 x16 From CPU 1 gold finger
A1	AIOM from CPU1
4	PCIe 4.0 x8 From CPU 2 riser cable
5	PCIe 4.0 x8 From CPU 2 riser cable
6	PCIe 4.0 x16 From CPU 2 gold finger
A2	AIOM from CPU2

1	PCIe 4.0 x16 From CPU 1 riser cable
2	N/A
3	PCIe 4.0 x16 From CPU 1 gold finger
A1	AIOM from CPU1
4	N/A
5	PCle 4.0 x16 From CPU 2 riser cable
6	PCIe 4.0 x16 From CPU 2 gold finger
A2	AIOM from CPU2



System Overview

CloudDC Server Portfolio





SYS-620C-TN12R

High Density Cloud Storage



SYS-120C-TN10R

Compact Cloud Compute



SYS-120C-TR

General Purpose Balanced





SYS-610C-TR

Compact Storage Optimized

CloudDC 1U Compact Storage Optimized Server







SYS-610C-TR

SYS-610C-TR is designed to be a low cost 1U compact storage server, with 4x hot-swap 3.5" and 2x internal 2.5" drive bays, up to 80TB data can be safely stored in this compact chassis.


Supermicro also offers great service and media retention program which helps our valued customer to have a peace of mind on their data.

[1U] System	16 Memory	860W Power	Management				
1U RackmountChassis Depth 25.5"Tool-less Design	16 DIMM slots DDR4-3200 RDIMM / LRDIMM	Redundant 860W Platinum Level (94%) AC/DC Power Supplies	Open Industry Standard IPMI, Redfish APIs, Rack Scale Management				
2S Processors	Drives		Security				
Dual SocketUp to 270W TDP	4x 3.5-inch Drive Bays (SAS / SATA) 2x NVMe M.2 2x SATADOM	 2x PCle 4.0 x16 FHHL 2x AIOM (OCP 3.0 NIC) 1x Dedicated IPMI 1x VGA 1x Serial 	 TPM 1.2/2.0 Signed firmware Silicon Root of Trust Secure Boot System Erase 				

CloudDC 1U General Purpose Balanced Server







SYS-120C-TR

This optimized all purpose server is designed to be compatible with most off-the-shelf components including DVD-ROM. OCP compatible networking frees up the two full height AOC slots for expansions like storage, GPU or even more NICs.


With optimized component selection and 8x 2.5" tool-less hot-swap drive bays, SYS-120C-TR ensures a balance between cost and performance.

[1U] System	Memory	860W Power	Management				
1U RackmountChassis Depth 23.5"Tool-less Design	16 DIMM slots DDR4-3200 RDIMM / LRDIMM	Redundant 860W Platinum Level (94%) AC/DC Power Supplies	Open Industry Standard IPMI, Redfish APIs, Rack Scale Management				
2S Processors	8 Drives		Security				
Dual SocketUp to 270W TDP	 8x 2.5-inch Drive Bays (SAS / SATA) 2x NVMe M.2 2x SATADOM 	 2x PCIe 4.0 x16 FHHL 2x AIOM (OCP 3.0 NIC) 1x Dedicated IPMI 1x VGA 1x Serial 4x USB (2x Rear, 2x Header) 1x Optional DVD 	 TPM 1.2/2.0 Signed firmware Silicon Root of Trust Secure Boot System Erase 				

CloudDC 1U Compact Cloud Compute Server







SYS-120C-TN10R

This server offers great scalability and flexibility, dual AIOM slots plus 10 full hybrid drive bays ensures a solution to most applications. OCP compatible networking adds on extra flexibility on hardware configuration and also helps bring down the TCO.

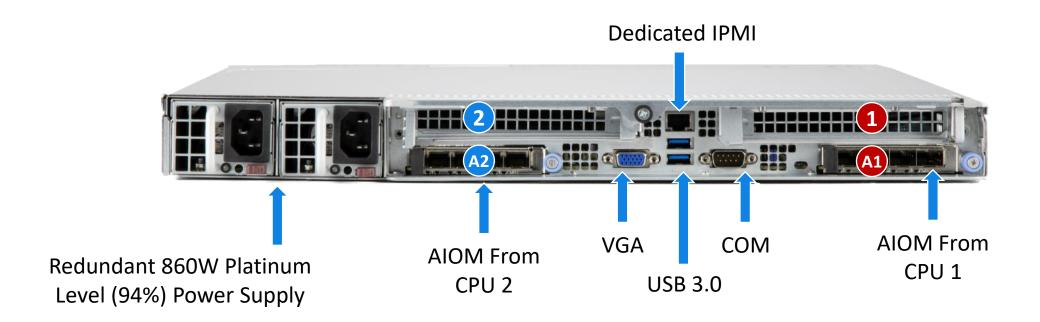
Designed to have great serviceability with tool-less brackets and trays, redundant power supplies and hotswap drives also help make maintenance easier and quicker.

M.2 and SATADOM option can host OS installation with optional RAID feature.

[1U] System	16 Memory	860W Power	Management		
 1U Rackmount Chassis Depth 23.5" Tool-less Design 	16 DIMM slots DDR4-3200 RDIMM / LRDIMM	Redundant 860W Platinum Level (94%) AC/DC Power Supplies	Open Industry Standard IPMI, Redfish APIs, Rack Scale Management		
2S Processors	10 Drives		Security		
	10x 2.5-inch Hybrid Drive	• 2x PCle 4.0 x16 FHHL	• TPM 1.2/2.0		

X12 CloudDC 1U I/O Expansion





1	PCIe 4.0 x16 FHHL From CPU 1
A1	AIOM from CPU 1
2	PCIe 4.0 x16 FHHL From CPU 2
A2	AIOM from CPU 2

CloudDC 1U now can support popular AOCs



Acceleration / HPC









Tesla T4 LP GPU

OCP 3.0 NIC (AIOM) 100G/25G/10G/1G

Gen 4 NVMe drives

NVoF/PMoF Target/Initiator







200G AOC (100G/port)



Storage Controller

OCP 3.0 NIC (AIOM) 100G/25G/10G/1G


Storage / Headnode



CloudDC 2U High Density Cloud Storage Server







SYS-620C-TN12R

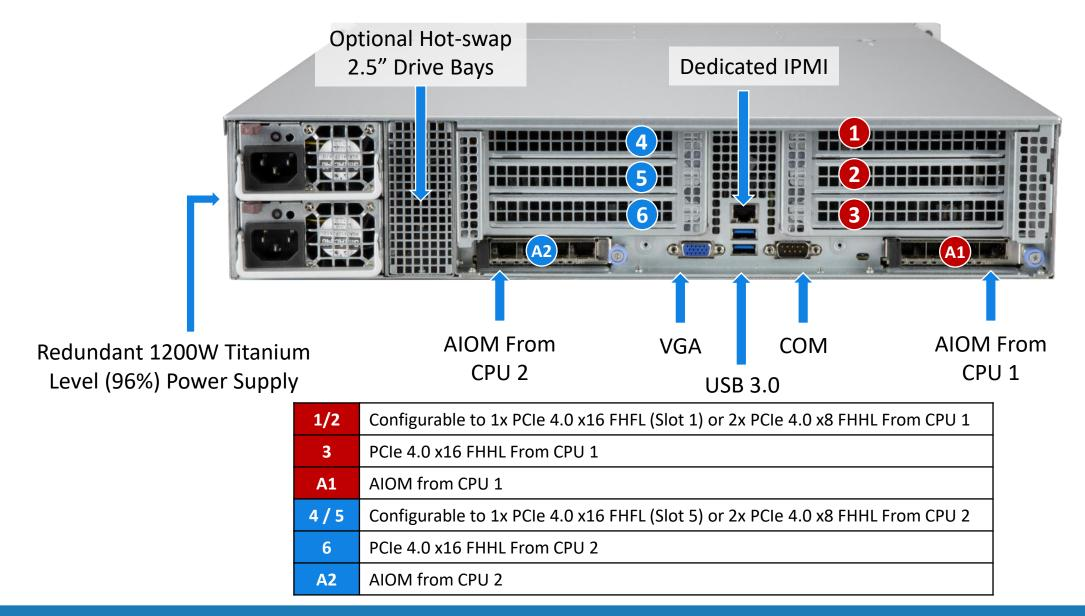
The CloudDC 2U optimized server offers ultimate flexibility on I/O and storage. Go beyond the limit with 4x PCIe 4.0 x16, 2x PCIe 4.0 x8 FH slots for add on features like NIC, storage controller and GPU.

12x fully hybrid front drive bays with PCIe 4.0 NVMe support makes SYS-620C-TN12R suitable for high density, high performance applications.

System	16 Memory	1200W Power	Management				
 2U Rackmount Chassis Depth 25.5" Tool-less Design	16 DIMM slots DDR4-3200 RDIMM / LRDIMM	Redundant 1200W Titanium Level (96%) AC/DC Power Supplies	Open Industry Standard IPMI, Redfish APIs, Rack Scale Management				
2S Processors	14 Drives	→	Security				
Dual SocketUp to 270W TDP	 12x 3.5-inch Front Drive Bays (NVMe/SAS/SATA) 2x 2.5-inch Rear Drive Bays 2x NVMe M.2 2x SATADOM 	 4x PCle 4.0 x16 FHHL 2x PCle 4.0 x8 FHHL (optional) 2x AIOM (OCP 3.0 NIC) 1x Dedicated IPMI 1x VGA, 1x Serial 4x USB (2x Rear, 2x Header) 	 TPM 1.2/2.0 Signed firmware Silicon Root of Trust Secure Boot System Erase 				

X12 CloudDC 2U I/O - The most Flexible Expansion Design





CloudDC 2U now can support popular AOCs



Acceleration / HPC / Deep Learning Training









Tesla V100 DW GPU

OCP 3.0 NIC (AIOM) Storage Controller 100G/25G/10G/1G

Maximum Network Bandwidth

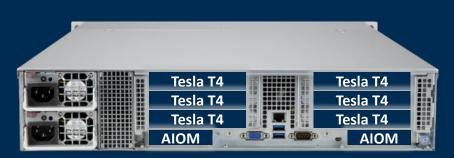






100G/25G/10G/1G

Acceleration / Inferencing










Success Story

Cloud Infrastructure Provider



- What Customer Need
 - 10x direct-attach NVMe, 6x to CPU1 and 4x to CPU2
 - Single platform with great expandability
 - Mellanox CX-6 100G NIC or CX-4 25G NIC
 - OCP 3.0 NIC
 - Optimize for cloud computing
- What Customer Like
 - Flexibility on NICs and storage
 - Great performance with high core count high TDP CPUs
- What We Won
 - SYS-120C-TN10R
 - Initial 300 units with 100/month after



5G Provider



- What Customer Need
 - Maximum aggregated network bandwidth
 - Balanced loading across both CPUs
- What Customer Like
 - Balanced architecture system design
 - 6x 200G NICs in a single 2U rackmount server
- What We Won
 - SYS-620C-TN12R
 - 1000/quarter potential



Wireless Telecom Company



- What Customer Need
 - Unified platform for various AI/5G application
 - Support of multiple customer self-designed accelerator cards
- What Customer Like
 - Ability to accommodate all next gen applications on a single platform
 - Native GPU support and flexible networking with AIOM
- Result
 - SYS-620C-TN12R
 - 8000/year

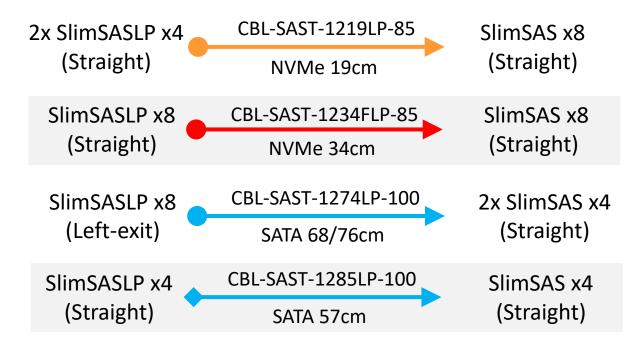






Cable Routing Guide


SYS-120C-TN10R



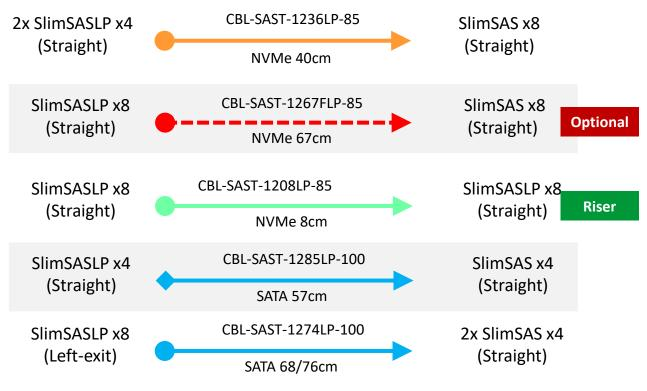
BPN-SAS3-LB16A-N10

10x Hybrid SATA/SAS/NVMe ports
3 SlimSAS x4 (SATA/SAS) + 5 SlimSAS x8 (NVMe)



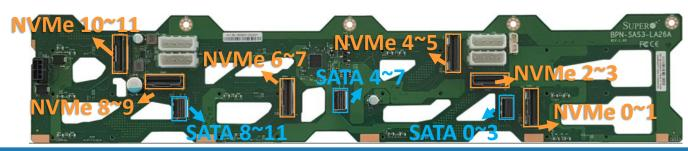


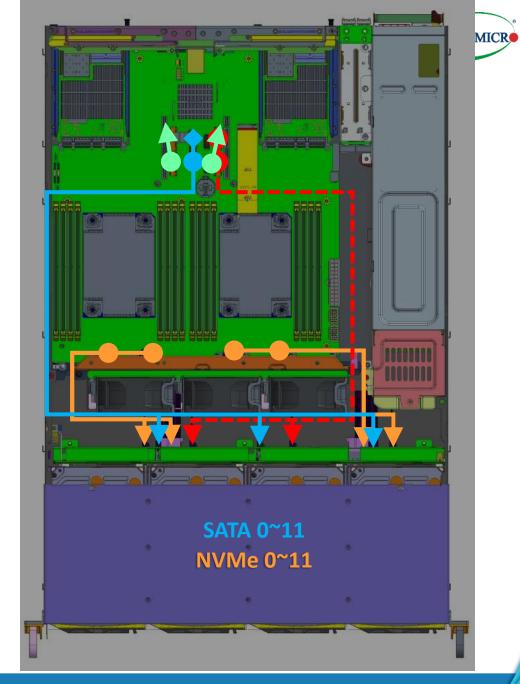
SYS-620C-TN12R



BPN-SAS3-LA26A-N12


12x Hybrid SATA/SAS/NVMe ports, 3 SlimSAS x4 (SATA/SAS) + 6 SlimSAS x8 (NVMe)





1U CloudDC Storage AOC **Cable Routing**

- SYS-120C-TN10R
 - 3108, 3008
 - LEFT 1x CBL-SAST-1260-100
 - RIGHT 2x CBL-SAST-1285-100
 - 3908, 3808,
 - LEFT 1x CBL-SAST-1276F-100
 - RIGHT 1x CBL-SAST-1264F-100
 - 3916, 3816
 - 1x CBL-SAST-1265F-100
- SYS-120C-TR
 - 3108, 3008
 - BOTH CBL-SAST-0593
 - 3908, 3808
 - BOTH CBL-SAST-1264-100
- SYS-610C-TR
 - 3108, 3008
 - BOTH CBL-SAST-0948
 - 3908, 3808
 - BOTH CBL-SAST-1275A-100

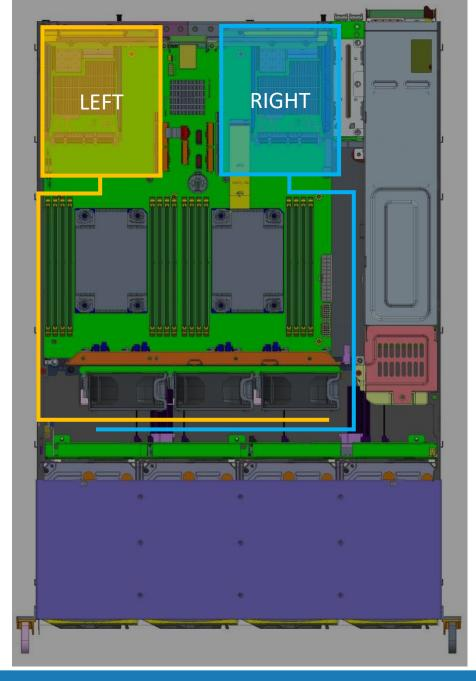






2U CloudDC Storage AOC Cable Routing

- SYS-620C-TN12R
 - 3108, 3008
 - LEFT 1x CBL-SAST-1260-100
 - RIGHT 2x CBL-SAST-1285-100
 - 3908, 3808
 - LEFT 1x CBL-SAST-1276F-100
 - RIGHT 1x CBL-SAST-1264F-100
 - 3916, 3816
 - Less than 4 drives: 1x CBL-SAST-1265F-100
 - 4-8 drives: 1x CBL-SAST-1264F-100
 - Over 8 drives: 1x CBL-SAST-1264F-100 + 1x CBL-SAST-1265F-100



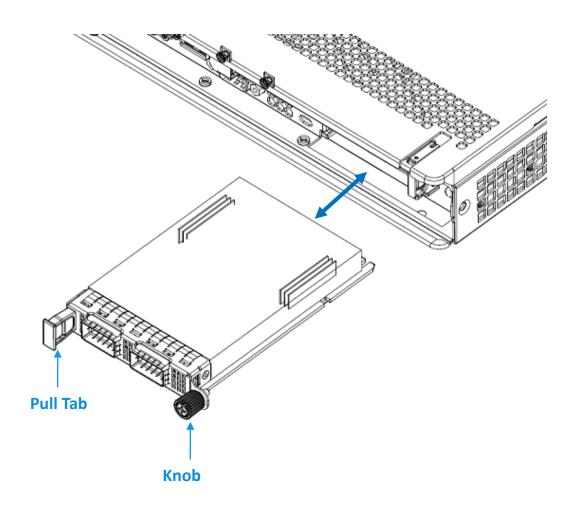




AIOM

AIOM Installation





AIOM Networking AOC List





Model	AOC-AG-i8	AOC-AG- i4S AOC-AG- i4SM	AOC-AG- i2 AOC-AG- i2M	AOC-AG- i4 AOC-AG- i4M	AOC-ATG- i2T AOC-ATG- i2TM AOC-ATG- i2TB	AOC-ATG- i2S AOC-ATG- i2SM	AOC-ATG- i4S AOC-ATG- i4SM	AOC-ATG- i2T2SM	AOC-ATGC- i2TM	AOC-A25G- b2S AOC-A25G- b2SM AOC-A25G- b2SB	AOC-AH25G- m2S2TM	AOC-A25G- m2SM	AOC- A100G- b2CM	AOC- A100G- m2CM
Descript ion	Eight-Port GbE	Quad-Port GbE	Dual-Port GbE	Quad-Port GbE	Dual-Port 10GbE	Dual-Port 10GbE	Quad-Port 10GbE	Quad-Port 10GbE	Dual-Port 10GbE	Dual-Port 25GbE	2-Port 25GbE & 2-Port 10GbE	Dual-Port 25GbE	Dual-Port 100GbE	Dual-Port 100GbE
Port	8x RJ45	4x SFP	2x RJ45	4x RJ45	2x RJ45	2x SFP+	4x SFP+	2x RJ45 2x SFP+	2x RJ45	2x SFP28	2x SFP28 2x RJ45	2x SFP28	2x QSFP28	2x QSFP28
Speed	1Gbps	1Gbps	1Gbps	1Gbps	10Gbps	10Gbps	10Gbps	10Gbps	10Gbps	25Gbps	25Gbps / 10Gbps	25Gbps	100Gbps	100Gbps
Controll er	2x Intel® i350-AM4	Intel® i350-AM4	Intel® i350-AM2	Intel® i350-AM4	Intel® X550-AT2	Intel® X710-BM2	Intel® XL710-BM1	Intel® X710-TM4	Intel® X710-AT2	Broadcom® BCM57414	Mellanox® CX-4 Lx EN Intel® X550-AT2	Mellanox® CX-6 LX	Broadcom® BCM57508	Mellanox® CX-6 DX
PCle	PCle 2.1 x4 PCle 2.1 x4	PCIe 2.1 x4	PCle 2.1 x4	PCIe 2.1 x4	PCIe 3.0 x4	PCIe 3.0 x8	PCIe 3.0 x8	PCIe 3.0 x8	PCIe 3.0 x8	PCIe 3.0 x8	PCIe 3.0 x8 PCIe 3.0 x4	PCIe 4.0/3.0 x8	PCle 4.0 x16	PCle 4.0 x16
Power	8.8W	4.4W	3.7W	4.4W	13W	6.2W	7W	10W	9.5W	7.7W	25W	15W	20W	20W
Standby Power	1.6W	1.2W	0.9W	1.3W	4W	1.62W	1.62W	3.7W	3.42W	4.4W	3.4W	8.5W	15W	7.5W
Status	Released	Released	Released	Released	Released	Q2 2021	Q2 2021	Released	Q2 2021	Released	Released	Q2 2021	Released	Q2 2021

- M SKU/PN came with an 0.5U height bracket
- Non-M SKU/PN came with 1U height bracket for Edge systems only.
- B SKU comes with a 0.5U height bracket for Blade systems only.

Key Take Away



Next generation: CloudDC

- X11 WIO Transition to X12 CloudDC
- Balanced Architecture across both CPUs
- PCle gen4 and OCP 3.0 compatible
- Flexible I/O support on NICs and storage
- GPU support
- Cost-effective system for All purpose

Future support

_NL_System@supermicro.com









DISCLAIMER

Super Micro Computer, Inc. may make changes to specifications and product descriptions at any time, without notice. The information presented in this document is for informational purposes only and may contain technical inaccuracies, omissions and typographical errors. Any performance tests and ratings are measured using systems that reflect the approximate performance of Super Micro Computer, Inc. products as measured by those tests. Any differences in software or hardware configuration may affect actual performance, and Super Micro Computer, Inc. does not control the design or implementation of third party benchmarks or websites referenced in this document. The information contained herein is subject to change and may be rendered inaccurate for many reasons, including but not limited to any changes in product and/or roadmap, component and hardware revision changes, new model and/or product releases, software changes, firmware changes, or the like. Super Micro Computer, Inc. assumes no obligation to update or otherwise correct or revise this information.

SUPER MICRO COMPUTER, INC. MAKES NO REPRESENTATIONS OR WARRANTIES WITH RESPECT TO THE CONTENTS HEREOF AND ASSUMES NO RESPONSIBILITY FOR ANY INACCURACIES, ERRORS OR OMISSIONS THAT MAY APPEAR IN THIS INFORMATION.

SUPER MICRO COMPUTER, INC. SPECIFICALLY DISCLAIMS ANY IMPLIED WARRANTIES OF MERCHANTABILITY OR FITNESS FOR ANY PARTICULAR PURPOSE. IN NO EVENT WILL SUPER MICRO COMPUTER, INC. BE LIABLE TO ANY PERSON FOR ANY DIRECT, INDIRECT, SPECIAL OR OTHER CONSEQUENTIAL DAMAGES ARISING FROM THE USE OF ANY INFORMATION CONTAINED HEREIN, EVEN IF SUPER MICRO COMPUTER, Inc. IS EXPRESSLY ADVISED OF THE POSSIBILITY OF SUCH DAMAGES.

ATTRIBUTION

© 2021 Super Micro Computer, Inc. All rights reserved.

Thank You



www.supermicro.com